

Centre number						Candidate number					
---------------	--	--	--	--	--	------------------	--	--	--	--	--

You will now have finished the 5 minutes' reading time for this paper. The test will begin now.

INSTRUCTIONS TO CANDIDATES

- During this introduction you should tell the invigilator immediately if you have any difficulty in hearing the recording. Once the questions have begun, the recording will not be stopped.
- Write your name, centre number and candidate number in the boxes above. Please write clearly and in capital letters.
- Use black ink.
- Answer **all** the questions.
- Read each question carefully. Make sure you know what you have to do before starting your answer.
- Write your answer to each question in the space provided. Additional paper may be used if necessary but you must clearly show your candidate number, centre number and question number(s).
- Do **not** write in the bar codes.

INFORMATION FOR CANDIDATES

- The number of marks is given in brackets [] at the end of each question or part question.
- The total number of marks for this paper is 40.
- Listen carefully to the instructions and follow the example for each exercise.
- There will be pauses to give you time to read the questions and to write your answers.
- You will hear all the recordings twice.
- You may write your answers at any time during the test.
- You do not have to write in full sentences and your answers will not be marked for the accuracy of the language.
- Dictionaries are **not** allowed.
- Open your booklet now.
- This document consists of **12** pages. Any blank pages are indicated.



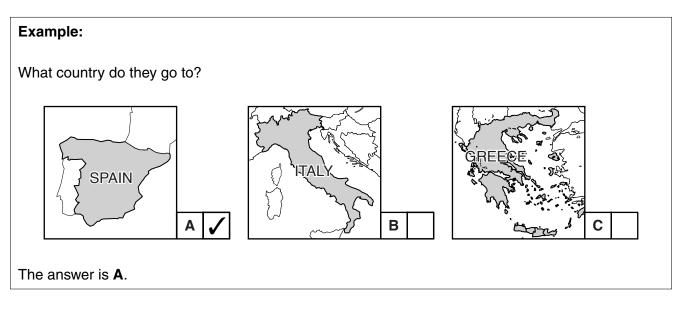
Exercise 1: Questions 1-8

Thierry talks about a holiday with his family.

You will hear some short statements in French.

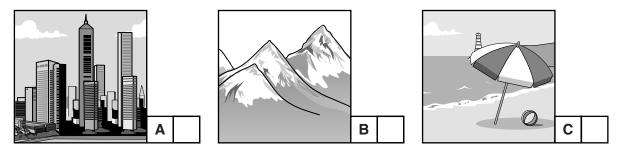
You will hear each statement twice.

Tick the correct box.




Now answer the questions. Tick **one** box for each.

1 Where do they stay on holiday?

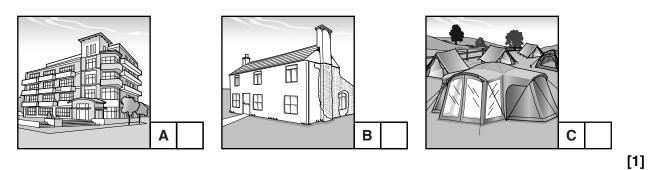


[1]


2 How do they get to their holiday destination?




3 Where do they stay during the holiday?




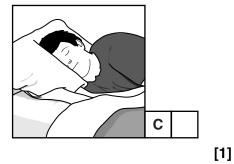
4 What do they usually do in the morning?



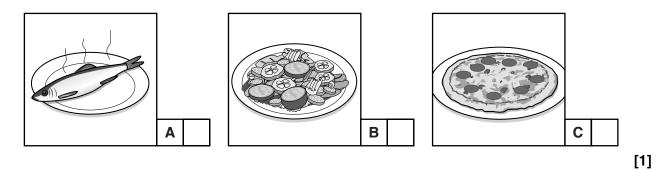
5 What does Thierry like to do in the afternoon?







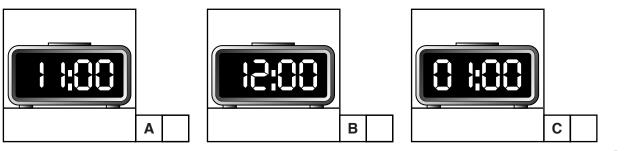
6 What do they usually eat for dinner?



7 Where do they go in the evening?



8 At about what time do they go to bed?



[1]

Exercise 2: Questions 9–12

Young people talk about what they like and dislike eating.

Read the list.

apples Α В beans carrots D chicken Е chocolate F ice cream G pancakes Н peas J potatoes Κ seafood L____steak yoghurt Μ

Listen to the interview and choose the correct letters.

Example: Céline	Likes C		Dislikes L		
	Likes		Dislikes		
9 Bernard		[1]		[1]	
10 Yvette		[1]		[1]	
11 Karim		[1]		[1]	
12 Jeanne		[1]		[1]	

Exercise 3: Questions 13–20

Fatima talks about her village in Luxembourg and her home.

Read the questions.

Listen to Fatima and for each question choose one of the words in brackets and write it in the space.

E	xample:	
F	atima's village, St Pierre, issmall	
	(small / average-sized / big)	~
-		
13	The village is 15 kilometres from the border.	[1]
	(Belgian / German / French)	
14	Near the village there is a	[1]
	(river / forest / lake)	
[Pa	use]	
15	In the village there is a tobacconist's and a	[1]
	(café / post office / baker's)	
16	There is also an old	[1]
	(castle / museum / church)	
[Pa	use]	
17	She says that her house is quite	[1]
	(big / modern / unusual)	
18	The walls in her bedroom are	[1]
	(yellow / green / pink)	

[Pause]

© OCR 2015

19	The garden is the house.	[1]
	(in front of / next to / behind)	
20	In the garden she particularly likes the	[1]

7

(flowers / trees / birds)

Exercise 4: Questions 21-24

How young people are going to spend the weekend.

Read the list.

- A climbing
- **B** cooking
- C -cycling
- D decorating
- E gardening
- F playing computer games
- **G** playing music
- H playing sports
- J shopping
- K studying
- L swimming
- M visiting relatives

Listen to the young people. For each person choose **two** letters, one for their activity on Saturday and one for their activity on Sunday.

Example: Noémie	Saturday C		Sunday L	
	Saturday		Sunday	
21 Bruno		[1]		[1]
22 Véronique		[1]		[1]
23 Ahmed		[1]		[1]
24 Camille		[1]		[1]

BLANK PAGE

PLEASE DO NOT WRITE ON THIS PAGE

Exercise 5: Questions 25–32

Samuel talks about his holiday job.

Read the questions.

Listen to Samuel and answer the questions briefly IN ENGLISH.

Example: Where did Samuel work for his holiday job? a restaurant 25 How long did he work for?[1] 26 Where was the restaurant?[1] 27 How did Samuel get to work?[1] [Pause] 28 What positive comment does Samuel make about the pay?[1] 29 What did he learn to prepare? 30 What didn't he like about the job?

[Pause]

© OCR 2015

31	For his next job, what is he going to work as?
	[1]
32	When does he hope to do this job?
	[1]
	[.]
	[Total: 8 marks]

END OF QUESTION PAPER

PLEASE DO NOT WRITE ON THIS PAGE



Copyright Information

OCR is committed to seeking permission to reproduce all third-party content that it uses in its assessment materials. OCR has attempted to identify and contact all copyright holders whose work is used in this paper. To avoid the issue of disclosure of answer-related information to candidates, all copyright acknowledgements are reproduced in the OCR Copyright Acknowledgements Booklet. This is produced for each series of examinations and is freely available to download from our public website (www.ocr.org.uk) after the live examination series. If OCR has unwittingly failed to correctly acknowledge or clear any third-party content in this assessment material, OCR will be happy to correct its mistake at the earliest possible opportunity.

For queries or further information please contact the Copyright Team, First Floor, 9 Hills Road, Cambridge CB2 1GE.

OCR is part of the Cambridge Assessment Group; Cambridge Assessment is the brand name of University of Cambridge Local Examinations Syndicate (UCLES), which is itself a department of the University of Cambridge.

© OCR 2015