

SPECIMEN

Entry Level Certificate SPANISH Speaking

R489

Topic: Leisure and Entertainment


Specimen Paper

Time: 10 minutes

Teacher Role and Mark Scheme

SPEAKING TEST - TEACHER'S SHEETS

Part 1



Script for teacher to follow

Look at the pictures of the restaurant.

I will point to three things in the pictures and name them in Spanish. I'll say each one twice.

Then you are to repeat each Spanish word after me.

We will do one item as a practice example.

Example

The example is: Agua [pause] Agua

Now we'll begin.

[The teacher may point to each item as well as saying it.]

Item 1

Helado (Pause and repeat)

Item 2

Plato (Pause and repeat)

Item 3

Camarero (Pause and repeat)

[3 marks]

Part 2

Now I'd like you to name TWO OTHER items in the pictures.

They can be any other items you like from anywhere in the pictures. You must name them in **Spanish**. Start when you're ready.

[If necessary, the teacher should give the candidate one additional try at saying each word, by saying, for example: *Repite, por favour.* The teacher may also like to point out each item as s/he recognises it.]

[2 marks]

Part 3

Role-play

Arranging to go out

We are now going to do the role-play on page 3 of your Candidate's sheets.

You are on the phone to a Spanish friend, arranging to go out some time during the week.

[Note: The teacher is encouraged to give candidates an additional chance to communicate a valid response to each task, by asking them to repeat or by rephrasing as necessary. Teachers are reminded that candidates do not need to choose their answers from the examples given.]

I'll play the part of your friend and I'll start the conversation by answering the telephone.

1. TEACHER: Dígame.

CANDIDATE: Says hello.

[1]

- 2. TEACHER: Hola, [Candidate's name]. ¿Vamos a salir esta semana?
 - CANDIDATE: Suggests somewhere to go (e.g. cinema, restaurant, shopping).

[1]

- 3. TEACHER: Vale. ¿Cómo vamos?
 - CANDIDATE: Suggests how to get there (e.g. bus, taxi, metro).

[1]

- 4. TEACHER: Muy bien: tomamos el bus/taxi/metro.
 - CANDIDATE: Asks the cost of the bus/taxi/metro.

[1]

- 5. TEACHER: No es caro. ¿Cuándo vamos?
 - CANDIDATE: Suggests a day to go there.

[1]

6. TEACHER: Está bien. Estupendo.

[5 marks]

Copyright Information:

Part 1 image of crème brulee (in menu) © www.istock.com

OCR is committed to seeking permission to reproduce all third-party content that it uses in its assessment materials. OCR has attempted to identify and contact all copyright holders whose work is used in this paper. To avoid the issue of disclosure of answer-related information to candidates, all copyright acknowledgements are reproduced in the OCR Copyright Acknowledgements Booklet. This is produced for each series of examinations, is given to all schools that receive assessment material and is freely available to download from our public website (www.ocr.org.uk) after the examination series.

If OCR has unwittingly failed to correctly acknowledge or clear any third-party content in this assessment material, OCR will be happy to correct its mistake at the earliest possible opportunity.

For queries or further information please contact the Copyright Team, First Floor, 9 Hills Road, Cambridge CB2 1GE.

OCR is part of the Cambridge Assessment Group; Cambridge Assessment is the brand name of University of Cambridge Local Examinations Syndicate (UCLES), which is itself a department of the University of Cambridge.

© OCR 2010



OXFORD CAMBRIDGE AND RSA EXAMINATIONS


Entry Level Certificate

SPANISH R489

Topic: Leisure and Entertainment (Speaking)

Specimen Mark Scheme

The maximum mark for this paper is 10.



SPEAKING		
Question Number	Answer	Max Mark
	Part 1 Script for teacher to follow Look at the pictures of the restaurant. I will point to three things in the pictures and name them in Spanish. I'll say each one twice. Then you are to repeat each Spanish word after me. [The teacher may point to each item as well as saying it.] Part 2	
	Now I'd like you to name TWO OTHER items in the pictures.	
	They can be any other items you like from anywhere in the pictures. You must name them in Spanish. Start when you're ready.	
	[If necessary, the teacher should give the candidate one additional try at saying each word, by saying, for example: <i>Repite, por favour.</i> The teacher may also like to point out each item as s/he recognises it.]	
	1 mark for each correct. Part 1: the three repeated words Every syllable repeated must be completely accurate, even if the intonation is not.	
	Part 2: the candidate's own words Every item must be in the picture. Every word must be such as would be understood by a	[3]
	sympathetic Spanish speaker who knows no English. Part 2 Role-Play	[2]
	Arranging to go out	
C	GENERIC GUIDELINES 1 mark per question for every valid and relevant response that would be understood by a sympathetic Spanish speaker who knows no English.	
	Very short answers, even a single word, are acceptable for the mark. The teacher is encouraged sympathetically to repeat or	
	rephrase once per question in order to elicit the required information from the candidate.	
	NO HALF MARKS may be awarded. SPECIFIC TO THIS ROLE-PLAY Task 4: The candidate must include some mention of the	
	transport in order to make it clear what cost s/he is enquiring about: ¿Cuánto? alone would not be clear.	[5]
	SPEAKING Total	[10]



SPECIMEN

Entry Level Certificate SPANISH Speaking

R489

Topic: Leisure and Entertainment


Specimen Paper

Time: 10 minutes

Candidate's Sheets

Part 1 In the Restaurant

Look at the picture below.



Repeat the three Spanish words that your teacher says to you.

The words will all be the names of items in the pictures above.

[3 marks]

Part 2

Name any TWO OTHER things or people in the pictures. Name them in **Spanish**.

[2 marks]

Part 3

Role-Play

Arranging to go out

You are on the phone to a Spanish friend, arranging to go out some time during the week. Your teacher will play the part of your friend and will start the conversation by answering the telephone. Listen carefully and answer the questions in **Spanish.** You will need to:

Say hello to your friend.

[1]

Say where you want to go (e.g. cinema, restaurant, shopping).

Say how to go there (e.g. bus, taxi, metro).

[1]

Ask how much it is for the bus/taxi/metro.

[1]

Say what day to go.

[1]

[5 marks]

[Total for test: 10 marks]

Copyright Information:

Part 1 image of crème brulee (in menu) © www.istock.com

OCR is committed to seeking permission to reproduce all third-party content that it uses in its assessment materials. OCR has attempted to identify and contact all copyright holders whose work is used in this paper. To avoid the issue of disclosure of answer-related information to candidates, all copyright acknowledgements are reproduced in the OCR Copyright Acknowledgements Booklet. This is produced for each series of examinations, is given to all schools that receive assessment material and is freely available to download from our public website (www.ocr.org.uk) after the examination series.

If OCR has unwittingly failed to correctly acknowledge or clear any third-party content in this assessment material, OCR will be happy to correct its mistake at the earliest possible opportunity.

For queries or further information please contact the Copyright Team, First Floor, 9 Hills Road, Cambridge CB2 1GE.

OCR is part of the Cambridge Assessment Group; Cambridge Assessment is the brand name of University of Cambridge Local Examinations Syndicate (UCLES), which is itself a department of the University of Cambridge.

© OCR 2010