

F

Monday 09 November 2020 – Morning

GCSE (9-1) Mathematics

J560/03 Paper 3 (Foundation Tier)

Time allowed: 1 hour 30 minutes

You can use:

- a scientific or graphical calculator
- · geometrical instruments
- · tracing paper



| Please write clearly in black ink. Do not write in the barcodes. | | | | | | | | |
|---|----------|-------|---------|--------|---------|----------------------|--|--|
| i lease write de | arry irr | Diacr | VIIIIV. | טט ווע | JE WIII | e iii tile balcodes. | | |
| Centre number | | | | | | Candidate number | | |
| First name(s) | | | | | | | | |
| Last name | | | | | | | | |

INSTRUCTIONS


- Use black ink. You can use an HB pencil, but only for graphs and diagrams.
- Write your answer to each question in the space provided. You can use extra paper if you need to, but you must clearly show your candidate number, the centre number and the question numbers.
- Answer **all** the questions.
- Where appropriate, your answer should be supported with working. Marks might be given for using a correct method, even if your answer is wrong.
- Use the π button on your calculator or take π to be 3.142 unless the question says something different.

INFORMATION

- The total mark for this paper is 100.
- The marks for each question are shown in brackets [].
- This document has 20 pages.

ADVICE

· Read each question carefully before you start your answer.



Answer all the questions.

| 1 | 5 is | a fa | ctor of 20 | | | | | | |
|---|------|------|------------|-------------|------------|------------|-----|----|-----|
| | (a) | Wri | te down a | nother fa | ctor of 20 |). | | | |
| | (b) | Wri | te down a | ı multiple | of 20. | | (a) | | [1] |
| | | | | | | | (b) | | [1] |
| 2 | (a) | Cor | mplete the | e first sev | en squar | e numbers. | | | |
| | | 1 | 4 | 9 | 16 | | 36 | 49 | [1] |
| | (b) | Wri | te the mis | sing term | in each | sequence. | | | |
| | | (i) | 18 | 16 | 14 | | 10 | 8 | [1] |
| | | (ii) | | 14 | 20 | 26 | 32 | 38 | [1] |
| | | | | | | | | | |

| ` ' | (a) | [1] |
|---------------|--|-----|
| (i) | e median of the nine results is 3. e mean is 15. Write down the mode. (b)(i) | |
| The | e median of the nine results is 3. e mean is 15. Write down the mode. | |
| The | e median of the nine results is 3. e mean is 15. | [1] |
| ` ' | e median of the nine results is 3. | [1] |
| | (a) | [1] |
| | | |
| | | |
| | | |
| (a) Wo | rk out the range of the nine results. | |
| 1 ′ | 1 1 2 3 4 5 7 111 | |
| Here are | e the results. | |
| A teach | er asks nine of his pupils how many pets they have at home. | |
| | | [2] |
| | | |
| Alex is . | because | |
| | | |
| | | |
| | ow you decide. | |
| Is he co | rroot? | |
| 2 | $ 3 \times 2 = 3 - 5$ | |
| \bigcap | what Alex put down. | |
| Here is | | |
| Here is | | |

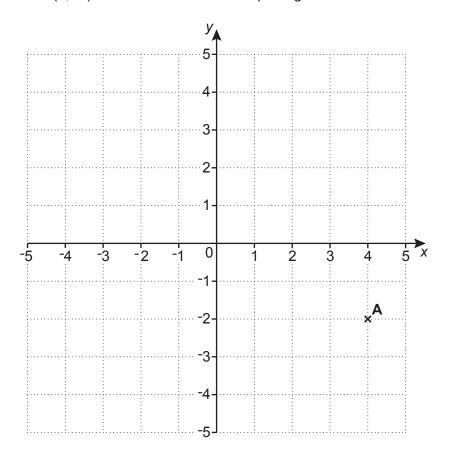
| 5 | (a) | 4 The curved surface of a solid is made from this fla | at shape. |
|---|-----|---|-----------|
| | | | |
| | | Write down the mathematical name of the solid. | |
| | | (a) | [1] |
| | (b) | This is the plan view of a different solid. | |
| | | | |
| | | Write down the mathematical name of the solid. | |
| | | (b) | [1] |
| | | | |

| | | 3 |
|---|-----|---|
| 6 | (a) | Work out 70% of 50. |
| | | |
| | | |
| | | |
| | | |
| | | |
| | | (a)[2] |
| | (b) | Beth multiplies a number by 3 and divides the answer by 10. |
| | | By what fraction has the number been reduced? |
| | | |
| | | |
| | | |
| | | |
| | | |
| | | (b)[2] |
| | (c) | Find a fraction which is bigger than $\frac{3}{7}$ and smaller than $\frac{4}{7}$. |
| | | |
| | | |
| | | |

© OCR 2020 Turn over

(c)[2]

7 Point A is plotted at (4, -2) on this one-centimetre square grid.



Point **A** is a corner of a square with area 36 cm². The other corners of the square have integer coordinates and lie on the grid.

Find the coordinates for the corner of the square that is diagonally opposite point **A**. You may use the grid above to help you.

(......) [3]

| 8 | (a) | Jo walks every day. This week she walked an average of 2300 steps a day. Next week she plans to increase this by 15%. |
|---|-----|---|
| | | Work out how many steps she plans to walk in total next week? |
| | | |
| | | |
| | | |
| | | |
| | | |
| | | |
| | | |
| | | |
| | | |
| | | |
| | | (a)[4] |
| | (b) | |
| | | She saves $\frac{1}{10}$ of the original price of the boots. |
| | | Work out how much money Jo saves. |
| | | |
| | | |

(b) £......[3] © OCR 2020

| 9 | Mia has knitted 3 left-hand gloves: 1 blue, 1 green, and 1 red. |
|---|---|
| | She has knitted 2 right-hand gloves: 1 green and 1 red. |

She chooses a left-hand glove and a right-hand glove at random to make a pair of gloves.

Mia says

I have a probability of $\frac{2}{3}$ of choosing a pair of gloves of the same colour as there is a red pair and a green pair and there are three colours.

Is she correct? Show how you decide.

| Mia is | because | |
|--------|---------|------|
| | | |
| | | . [3 |

Sundip is going on holiday. She wants to change £400 into euros(€).

Bank A will change her £400 into €452.

Bank B changed £250 into €280 for Sundip's friend. It will use the same rate to change Sundip's £400 into euros.

At which bank will Sundip receive the most euros and by how many? Show your working.

At Bank Sundip will receive € more [5]

| 11 | 5(2x+1)+c(| x+d)=12x-1 |
|----|------------|------------|
|----|------------|------------|

Work out the value of *c* and the value of *d*.

 $c = \dots$ $d = \dots$ [5]

12 (a) Complete the power of 2 for each statement by writing the missing value in the box.

(i)
$$2^3 \times 2^3 = 2$$
 [1]

(ii)
$$\frac{1}{32} = 2$$

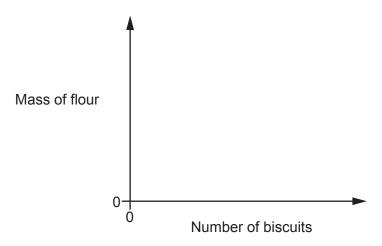
(b)
$$2 \times 2^y = 1$$
.

Find the value of y.

(b) $y = \dots [2]$

13 (a) The mass of flour used in a recipe doubles as the number of biscuits made doubles.

On the axes below, sketch a graph to show this relationship.



[2]

(b) Here are some of the ingredients for a recipe to make 10 biscuits.

To make 10 biscuits: 120g butter 100g sugar

Jane followed the recipe and used 432g of butter. All of the sugar used came from a new 2kg bag.

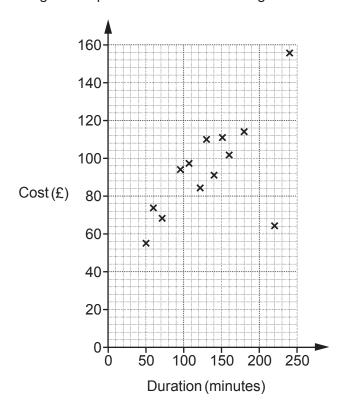
(i) Find the number of biscuits she made.

(b)(i)[3]

(ii) Find the mass of the sugar, in grams, that Jane has left in the bag.

(ii)g [3]

14 A travel agent records the duration and cost of the 15 flights he sold on one day. The data for the first 13 flights are plotted on the scatter diagram.



(a) The data for the final two flights is:

| Duration | 210 minutes | 1 hour 40 minutes |
|----------|-------------|-------------------|
| Cost | £130 | £80 |

Plot these flights on the scatter diagram.

[2]

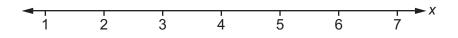
(b) The cost of one of the 15 flights had been discounted in a sale.

Circle the most likely flight on the scatter diagram.

[1]

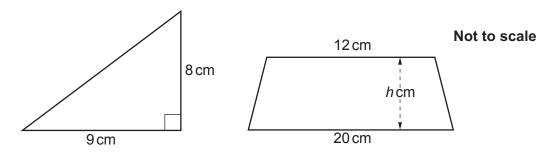
| | (c) (i) | Draw a li | ine of best fit on | the scatter d | iagram. | | | [1] |
|----|----------|-----------------------------|-----------------------------|----------------|--------------|--------------------|---------|---------------|
| | (ii) | Use you | r line of best fit to | estimate the | e duration o | of a flight costir | ng £90. | |
| | | | | | (c)(ii) | | r | minutes [1] |
| | (d) Ex | plain why t | he travel agent s | | | ds to estimate | | |
| | | | | | | | | |
| | | | | | | | | [1] |
| 15 | | ngle is thre i perimeter | e times as long a of 44 cm. | as it is wide. | | | | |
| | Find the | e length of | the rectangle. | | | | | |
| | | | | | | | | |
| | | | | | | | | |
| | | | | | | | | |
| | | | | | | | | |
| | | | | | | | | |
| | | | | | | | | |
| | | | | | | | | |
| | | | | | | | | |
| | | | | | | | | |
| | | | | | | | | |
| | | | | | | | | |
| | | | | | | | | |
| | | | | | | | | |
| | | | | | | | | |
| | | | | | | | | |
| | | | | | | | | cm [4] |

16 Solve 3x + 4 < 19. Show your solution on the number line.



[4]

17 The area of the triangle is equal to the area of the trapezium.



Calculate the height, *h* cm, of the trapezium.

 $h = \dots$ cm [5]

18 Here is a right-angled triangle.

| 34° | xcm | Not to scale |
|------|-----|--------------|
| 8 cm | | |

Use trigonometry to work out the value of *x*.

| <i>x</i> = | [| 3] |
|------------|---|----|
|------------|---|----|

19 (a) Work out the size of the exterior angle of a regular 12-sided polygon.

(a)° [2]

(b) Use your answer to part (a) to write down the size of the interior angle of a regular 12-sided polygon.

(b)° [1]

Turn over

20 A truck is used to transport some wood panels.

Each wood panel is a cuboid measuring 2.4m by 1.2m by 1.8 cm.

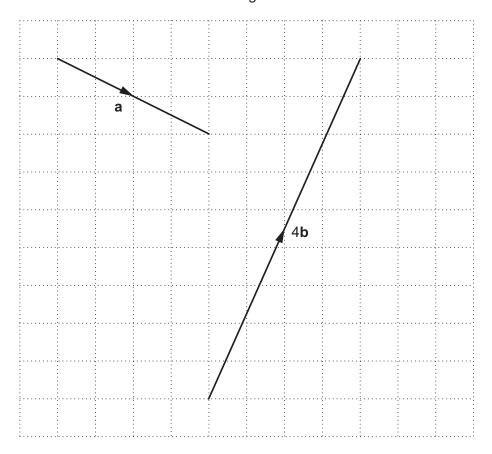
The density of each wood panel is 750 kg/m³.

The truck can carry 15 tonnes of these wood panels.

Calculate the maximum number of wood panels that the truck can carry. Show how you decide.

| [6 | 6] |
|----|----|
|----|----|

21 Vectors **a** and 4**b** are drawn on the grid.



(a) Write vector **a** as a column vector.

(a) [2]

(b) Find vector **b** as a column vector.

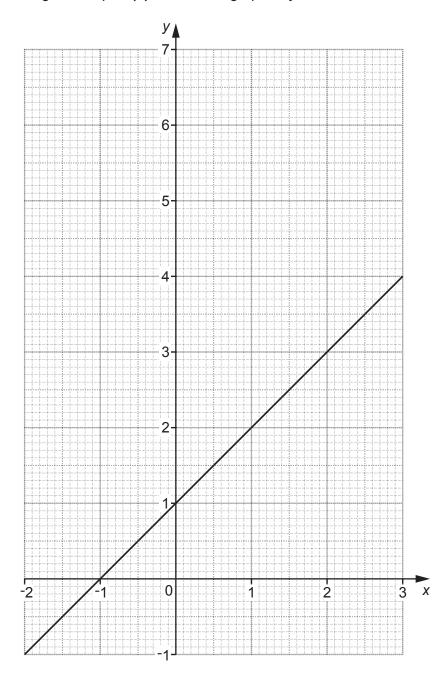
(b) (2)

22 (a) Complete this table for $y = x^2 - x$.

| Х | -2 | -1 | 0 | 1 | 2 | 3 |
|---|----|----|---|---|---|---|
| У | 6 | | 0 | | 2 | 6 |

(b) The graph of y = x + 1 is shown on the grid.

On the same grid, use part (a) to draw the graph of $y = x^2 - x$ for values of x from -2 to 3.



[3]

[2]

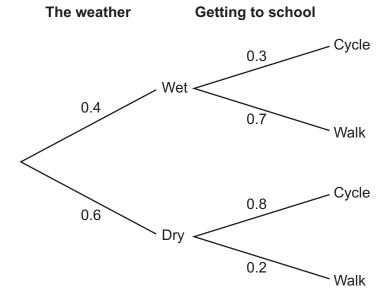
| , , | | . 2 | | . 4 |
|-----|---|-----------------|--------|------------------|
| (C) | Write down the x-coordinates of the point | s where $y = x$ | -x and | y = x + 1 cross. |

(c)
$$x = \dots$$
 and $x = \dots$ [2]

Turn over for Question 23

- 23 The probability that Adam cycles to school or walks to school depends on the weather.
 - On any day, the probability that the weather is wet is 0.4.
 - When the weather is wet the probability that he cycles to school is 0.3.
 - When the weather is dry the probability that he cycles to school is 0.8.

The information is shown on this tree diagram.



Work out the probability that

(a) it is dry and Adam walks to school,

(a)[2]

(b) Adam cycles to school.

(b)[3]

END OF QUESTION PAPER



Copyright Information

OCR is committed to seeking permission to reproduce all third-party content that it uses in its assessment materials. OCR has attempted to identify and contact all copyright holders whose work is used in this paper. To avoid the issue of disclosure of answer-related information to candidates, all copyright acknowledgements are reproduced in the OCR Copyright Acknowledgements Booklet. This is produced for each series of examinations and is freely available to download from our public website (www.ocr.org.uk) after the live examination series.

If OCR has unwittingly failed to correctly acknowledge or clear any third-party content in this assessment material, OCR will be happy to correct its mistake at the earliest possible opportunity.

For queries or further information please contact The OCR Copyright Team, The Triangle Building, Shaftesbury Road, Cambridge CB2 8EA.

OCR is part of the Cambridge Assessment Group; Cambridge Assessment is the brand name of University of Cambridge Local Examinations Syndicate (UCLES), which is itself a department of the University of Cambridge.